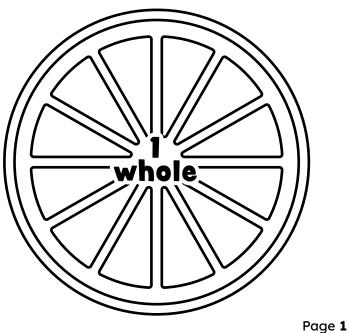
Orange You Glad It's Fraction Time?

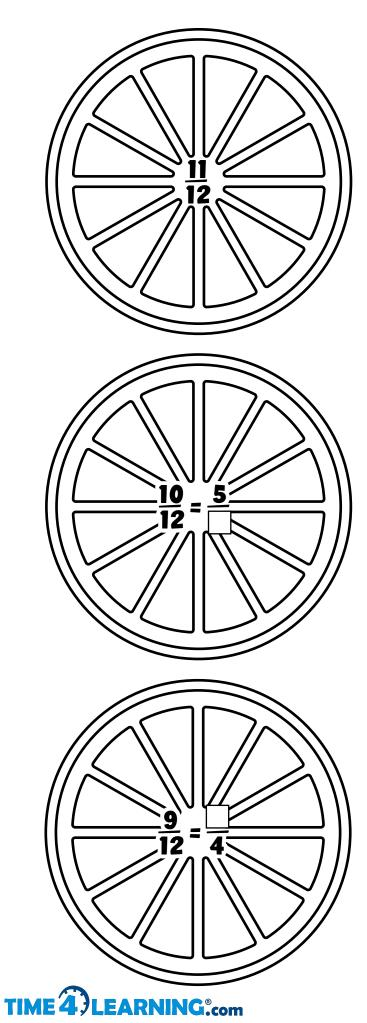



Directions:

- 1. Color in the number of slices to match the given fraction on each orange.
- 2. Cut out the oranges.
- 3. Arrange the pages in order from the largest fraction to the smallest fraction.
- 4. Punch a hole through the top of each page and fasten with the brass fastener.
- 5. Enjoy reviewing fractions!









 $_{\ensuremath{\mathbb C}}$ Time4Learning.com. All Rights Reserved. Provided by Time4Learning.com - for personal use only.

